#### **BULB REPLACEMENT:**

- 1. This searchlight use H3 base Bulb (Xenon or Halogen).
- 2. Release the front frame to take Lens and Reflector out.
- 3. Replace the bulb.

#### \*IMPORTANT NOTE:



Human Hands should not touch glass tube to avoid bulb life reduced.

#### **SAFTY NOTICE:**

- O H.I.D. bulb do NOT switch on and off within 5 seconds or it will reduce bulb and electronic board life
- Magnetic mount is designed for portable usage. It's dangerous to use this searchlight while sailing or driving without installation.
- FCC RULE Part. 15.21: The changes or modifications not expressly approved by the party responsible for compliance could void the user's authority to operate the equipment.
- This device complies with Part 15 of the FCC Rules. Operation is subject to the following two conditions: (1) this device may not cause harmful interference, and (2) this device must accept any interference received, including interference that may cause undesired operation.
- This searchlight is a Radio Frequency (RF) device which operates on Channel 433.92MHz.lt will send out RF energy when it is on operating.
  - 1. RF energy may affect some electronic equipment.
  - 2. Some electronic equipment on vehicle or boats may be affected by RF energy.

# Packing included :

- Model 970 Searchlight
- Optional Control Accessory
  - ◆ Handheld Wireless Remote Control Unit TX-SL003B-2 (Dual Speed Function)
  - Handheld Wired Control
  - Dash-mount Wired Control
  - ◆ Wired Toggle(Joystick) Control Panel ME-03-0008 V.MAY14

# **Multi-Function Motorized Searchlight**

Model 970 Oberies

Instruction Guide

### FEATURES:

440 degree Rotation 120 degree Tilt Programmable Handhold Wireless Remote Control Unit UV Ray and Saltwater Resistant

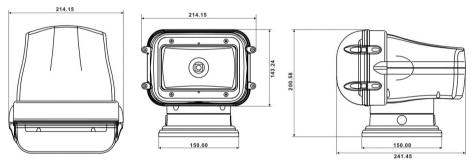
Be applied in

Security, Sports, Working and Boating Multi-Function.

### SPECIFICATION:

Housing Color: Black / White

Dimension: Unit: mm



#### Bulb:

- Halogen Bulb Type H3 12V 55W
  12V DC 55W 5.6Amps / 24V DC 70W 2.8Amps
- Xenon Bulb (High-Intensity Discharge)
  12V/24V DC 35W 9.5 Amp Max at cold start;
  3.5 amp max steady operation at 12v
  3 amp max steady operation at 24v

Beam Pattern: Spot

Performance: 440 degree Rotation / 120 degree Tilt

**Radio Frequency** : 433.92MHz Wireless Remote Battery: 23A\*2pcs

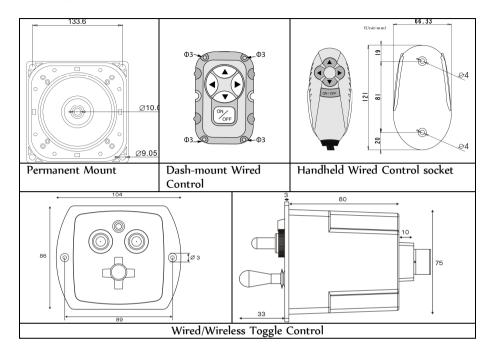
Wireless Remote Operation Distance: 65 Meters

**Power**: DC 12V / 24V

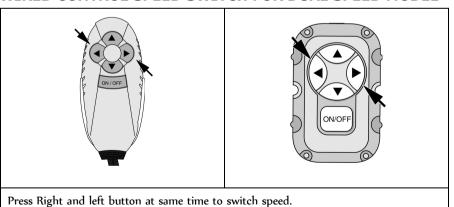
**Weight**: 2.3Kgs / 5.1 lbs (Permanent Mount) 2.7Kgs / 6.0 lbs (Magnetic Mount)

#### **INSTALLATION:**

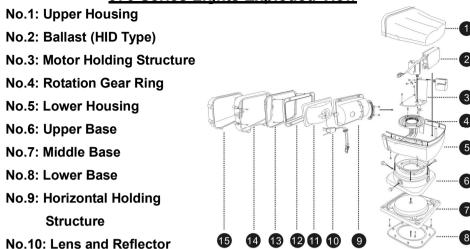
Unit: mm



## **WIRED CONTROL SPEED SWITCH FOR DUAL SPEED MODEL:**



# 970 Series Lights Exploded View



No.11: Reflector

No.12: Front Frame

No.13: Waterproof Cover Rubber

No.14: Waterproof Cover Frame

No.15: Waterproof Cover

## HANDHELD WIRELESS REMOTE PROGRAMMING PROCESS:

Switch off DC Power.

- 2. Make sure there is NO RF transmitter operating at the same time.
- 3. Switch on DC Power then press Remote up ▲ and down ▼button once synchronously.
- 4. Searchlight will blink times to accept the Remote.
- 5. To program the second Remote (Each searchlight accept 4 units Remote at most ), within five seconds, press the second Remote up and down button after the first Remote acknowledged .

